

ESF / ESF Reporting / HEER - 627906399 - Year Three - Page 19 - Review

HEER In Progress

Recipient Reporting Data Collection - Year Three

Last Modified: riced@uwm.edu - 3/15/2023, 2:40:33 PM

Page 19 - Review General Information Institutions must provide complete answers to each question. Institutional Identifiers and Contact Information: 1) Institution Name UEI (SAM) UNIVERSITY OF WISCONSIN SY: 627906399 JBQ9M3PLFDP5 b) Identify the applicable OPEID(s) for this annual report: **OPEID** 00389600 Identify the applicable IPEDS unitid(s) for this annual report: Unitid 240453 Unitid 491288 For this annual report, please report on these HEERF grant PR/Award Numbers: PR/Award Number (Program) / Award Amount P425E200994 (Student Aid) / \$42,124,603 PR/Award Number (Program) / Award Amount P425F202244 (Institutional Portion) / \$52,744,439 Did you expend all of your HEERF I, Yes No

1 of 44 3/16/2023, 6:19 AM

II, & III funds available prior to the

end of the reporting period, making this your final annual report?

If your institution did not expend all available HEERF grant funds by the end of the reporting period, and will not have any HEERF expenditures to report after the current reporting period, please respond "YES" indicating that this will be your final annual report.

Websites

- 3) Reporting on institution websites:
- a) HEERF quarterly reporting webpage URL:

Quarterly Reporting URL https://uwm.edu/onestop/finances/consumer-information/

b) Student and Institutional Portion Reporting: Provide all active website URLs posted by your campus, or by the institution on behalf of your campus(es), as required by the public posting requirement from the May 13, 2021 notice in the Federal Register² for the student and institutional portion including any active URLs that provide archived information.³

Student and Institutional Portion URL https://uwm.edu/onestop/finances/consumer-information/

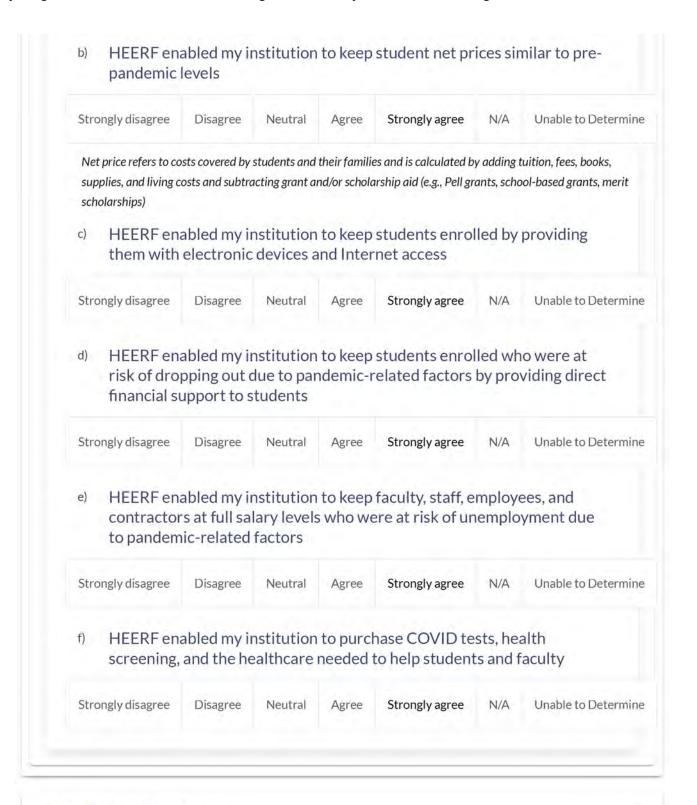
³Include active landing/portal page(s) for quarterly reporting webpage(s). In addition, report any active quarterly reporting webpage(s) not referenced or linked from landing or portal pages including those that were published prior to quarterly reporting guidance (https://www2.ed.gov/about/offices/list/ope/heerfquarterlyreport2022.pdf)

How Aid Helped

- 4) How has HEERF helped your institution and your students?
 - a) HEERF enabled my institution to continue offering planned programs (i.e., programs of study listed in our course catalog) that were at risk of discontinuation due to pandemic-related factors

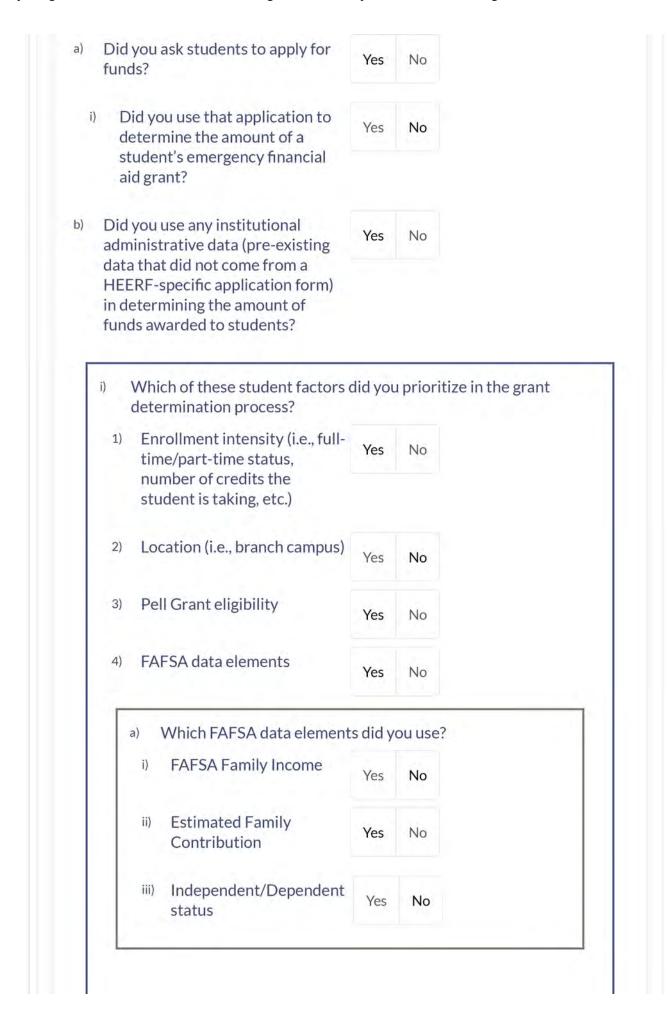
Strongly disagree Disagree Neutral Agree Strongly agree N/A Unable to Determine

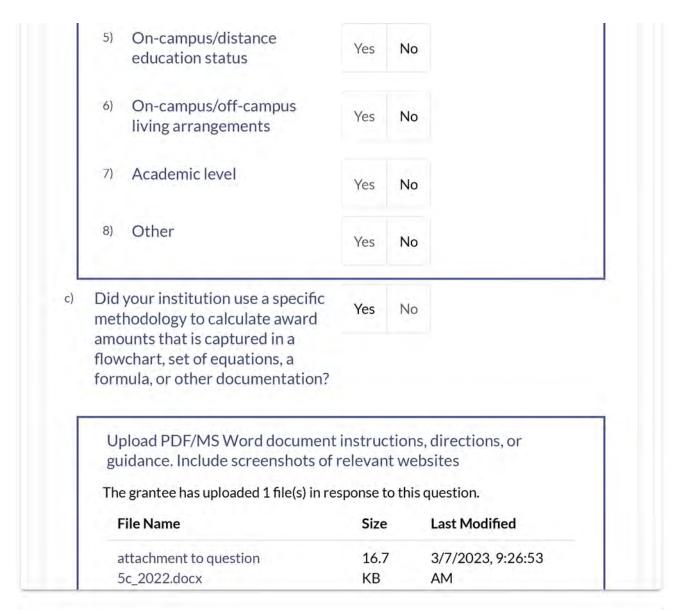
²See https://www.federalregister.gov/d/2021-10196

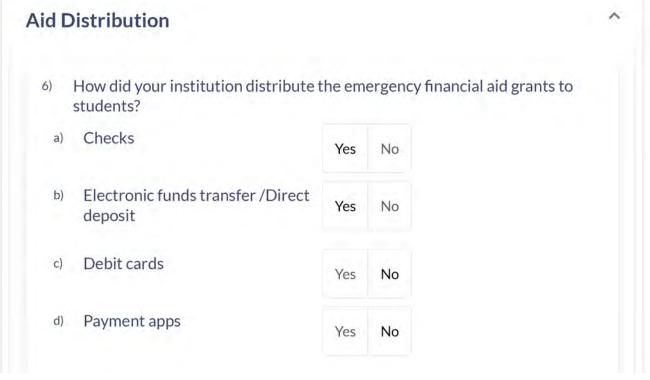


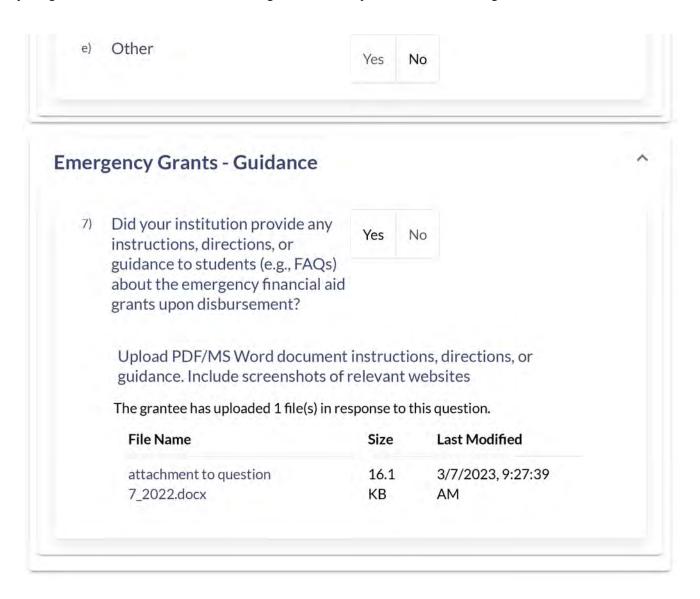
Aid Determination

5) How did your institution determine which students received emergency financial aid grants to students and how much each student would receive? Please indicate if any of the following strategies were used at least once during the reporting period









Emergency Grants - Counts, Student, and Institution Funds

What percentage of students received emergency grants and how much did students receive in emergency grants by fund type and student type?

Note: Institutions must provide complete answers to each question.

a) Complete the following table:

When IPEDS definitions apply (categories labeled with "(IPEDS categories)" in the form), use the same category for each student that is used to report to IPEDS. For the second and third annual HEERF reports (reporting on calendar years 2021 and 2022 in early 2022 and early 2023 respectively), if a student is not reported to IPEDS, for example because they are not enrolled for credit in courses that could lead to an award, then report that student under "Students not categorized in IPEDS." In the fourth, and fifth annual HEERF reports "Students not categorized in IPEDS" will no longer be an option in the form and institutions will need to track all of their students (regardless of if they would be included in IPEDS enrollment counts) and categorize them using the IPEDS classification methodology

Emergency Financial Aid Grants Awarded to Students: Report only disbursements related to Emergency Financial Aid Grants including using those grants to satisfy outstanding accounts. Any disbursements unrelated to Emergency Financial Aid Grants should not be

included in the reported expenditures

Number of Students

How many students were enrolled? (unduplicated count for the reporting period)

Number of Undergraduate₆ full-time₈ Pell grant recipients₉

6,936

Number of Undergraduate₆ full-time₈ Non-Pell grant recipients₁₀

12,579

Number of Undergraduate₆ part-time Pell grant recipients

860

Number of Undergraduate₆ part-time Non-Pell grant recipients

2,523

Number of Graduate full-time recipients

3,170

Number of Graduate part-time recipients

2,472

Number of Other7 recipients

3,136

Total number of Students

31,676

Number of HEERF Student Recipients – Emergency Grants to Students (unduplicated) How many students received HEERF emergency financial aid grants? (unduplicated across all HEERF sections)

Number of Undergraduate₆ full-time₈ Pell grant recipients₉

4,803	
Number of Undergraduate ₆ full-time ₈ Non-Pell gran	t recipients ₁₀
3,136	
Number of Undergraduate ₆ part-time Pell grant reci	pients
539	
Number of Undergraduate ₆ part-time Non-Pell gran	t recipients
416	
Number of Graduate full-time recipients	
1,016	
Number of Graduate part-time recipients	
481	
Number of Other ₇ recipients	
253	
Total number of Students	
10,644	
HEERF (a)(1) Student Aid Portion Amount Disbursed	
What was the amount disbursed directly to studen Financial Aid Grants?	nts as Emergency
Amount disbursed to Undergraduate ₆ full-time ₈ Pell	grant recipients9
\$ 6,292,200.00	
Amount disbursed to Undergraduate ₆ full-time ₈ Nor	n-Pell grant recipients ₁₀
\$ 2,917,887.00	

Amount disbursed to Undergraduate part-time Pell grant recipients \$704,125.00 Amount disbursed to part-time Non-Pell grant recipients \$418,475.00 Amount disbursed to Graduate full-time recipients \$1,138,950.00 Amount disbursed to Graduate part-time recipients \$508,075.00 Amount disbursed to Other7 recipients \$89,375.00 Total amount disbursed to Students \$12,069,087.00 HEERF (a)(1) Student Aid Portion Amount Disbursed What was the amount of Emergency Financial Aid Grants applied to satisfy student's outstanding account balance upon receiving affirmative written consent from students to do so? If funds were not used for this purpose, report \$0. Include only amounts that benefited students who directly received Emergency Financial Aid Grants. Amount disbursed to Undergraduate full-time Pell grant recipients \$0.00

Amount disbursed to Undergraduate₆ full-time₈ Non-Pell grant recipients₁₀ \$0.00

Amount disbursed to Undergraduate₆ part-time Pell grant recipients \$0.00

Amount disbursed to Undergraduate 6 part-time Non-Pell grant recipients \$0.00 Amount disbursed to Graduate full-time recipients \$0.00 Amount disbursed to Graduate part-time recipients \$0.00 Amount disbursed to Other 7 recipients \$0.00 Total amount disbursed to Students \$0.00 HEERF (a)(1) Institutional Portion Amount Disbursed What was the amount disbursed directly to students as Emergency Financial Aid Grants? Amount disbursed to Undergraduate full-time Pell grant recipients \$0.00 Amount disbursed to Undergraduate full-time Non-Pell grant recipients 10 \$0.00 Amount disbursed to Undergraduate 6 part-time Pell grant recipients \$0.00 Amount disbursed to Undergraduate₆ part-time Non-Pell grant recipients \$0.00 Amount disbursed to Graduate full-time recipients

Amount disbursed to Other precipients 5 0.00 Amount disbursed to Other precipients 5 0.00 Fotal amount disbursed to Students 5 0.00 HEERF (a)(1) Institutional Portion Amount Disbursed What was the amount of Emergency Financial Aid Grants applied to satisfy student's outstanding account balances upon receiving affirmative written consent from students to do so? If funds were not used for this purpose, report \$0. Include only amounts that benefited students who directly received Emergency Financial Aid Grants. If funds were used to discharge account balances as lost revenue using institutional funds without affirmative written consent, do not report here, report in 9b as unpaid student accounts receivable or other student account debts. Amount disbursed to Undergraduate full-time Pell grant recipients 50.00 Amount disbursed to Undergraduate full-time Pell grant recipients 50.00 Amount disbursed to Undergraduate part-time Pell grant recipients 50.00 Amount disbursed to Undergraduate part-time Pell grant recipients 50.00	\$0.00
Amount disbursed to Other 7 recipients 5,000 Total amount disbursed to Students 5,000 HEERF (a)(1) Institutional Portion Amount Disbursed What was the amount of Emergency Financial Aid Grants applied to satisfy student's outstanding account balances upon receiving affirmative written consent from students to do so? If funds were not used for this purpose, report \$0. Include only amounts that benefited students who directly received Emergency Financial Aid Grants. If funds were used to discharge account balances as lost revenue using institutional funds without affirmative written consent, do not report here, report in 9b as unpaid student accounts receivable or other student account debts. Amount disbursed to Undergraduate 6 full-time Pell grant recipients 5,000 Amount disbursed to Undergraduate 6 part-time Pell grant recipients 5,000 Amount disbursed to Undergraduate 6 part-time Pell grant recipients 5,000 Amount disbursed to Undergraduate 6 part-time Pell grant recipients 5,000	Amount disbursed to Graduate part-time recipients
Fotal amount disbursed to Students 50.00 HEERF (a)(1) Institutional Portion Amount Disbursed What was the amount of Emergency Financial Aid Grants applied to satisfy student's outstanding account balances upon receiving affirmative written consent from students to do so? If funds were not used for this purpose, report \$0. Include only amounts that benefited students who directly received Emergency Financial Aid Grants. If funds were used to discharge account balances as lost revenue using institutional funds without affirmative written consent, do not report here, report in 9b as unpaid student accounts receivable or other student account debts. Amount disbursed to Undergraduate full-time Pell grant recipients 50.00 Amount disbursed to Undergraduate full-time Non-Pell grant recipients 50.00 Amount disbursed to Undergraduate part-time Pell grant recipients 50.00 Amount disbursed to Undergraduate part-time Pell grant recipients 50.00	\$0,00
HEERF (a)(1) Institutional Portion Amount Disbursed What was the amount of Emergency Financial Aid Grants applied to satisfy student's outstanding account balances upon receiving affirmative written consent from students to do so? If funds were not used for this purpose, report \$0. Include only amounts that benefited students who directly received Emergency Financial Aid Grants. If funds were used to discharge account balances as lost revenue using institutional funds without affirmative written consent, do not report here, report in 9b as unpaid student accounts receivable or other student account debts. Amount disbursed to Undergraduate full-time Pell grant recipients 50.00 Amount disbursed to Undergraduate full-time Non-Pell grant recipients 50.00 Amount disbursed to Undergraduate part-time Pell grant recipients 50.00 Amount disbursed to Undergraduate part-time Pell grant recipients 50.00	Amount disbursed to Other ₇ recipients
HEERF (a)(1) Institutional Portion Amount Disbursed What was the amount of Emergency Financial Aid Grants applied to satisfy student's outstanding account balances upon receiving affirmative written consent from students to do so? If funds were not used for this purpose, report \$0. Include only amounts that benefited students who directly received Emergency Financial Aid Grants. If funds were used to discharge account balances as lost revenue using institutional funds without affirmative written consent, do not report here, report in 9b as unpaid student accounts receivable or other student account debts. Amount disbursed to Undergraduate full-time Pell grant recipients 50.00 Amount disbursed to Undergraduate part-time Pell grant recipients 50.00 Amount disbursed to Undergraduate part-time Pell grant recipients 50.00 Amount disbursed to Undergraduate part-time Pell grant recipients 50.00	\$ 0.00
HEERF (a)(1) Institutional Portion Amount Disbursed What was the amount of Emergency Financial Aid Grants applied to satisfy student's outstanding account balances upon receiving affirmative written consent from students to do so? If funds were not used for this purpose, report \$0. Include only amounts that benefited students who directly received Emergency Financial Aid Grants. If funds were used to discharge account balances as lost revenue using institutional funds without affirmative written consent, do not report here, report in 9b as unpaid student accounts receivable or other student account debts. Amount disbursed to Undergraduate full-time Pell grant recipients 50.00 Amount disbursed to Undergraduate full-time Non-Pell grant recipients 50.00 Amount disbursed to Undergraduate part-time Pell grant recipients 50.00 Amount disbursed to Undergraduate part-time Pell grant recipients 50.00	Total amount disbursed to Students
What was the amount of Emergency Financial Aid Grants applied to satisfy student's outstanding account balances upon receiving affirmative written consent from students to do so? If funds were not used for this purpose, report \$0. Include only amounts that benefited students who directly received Emergency Financial Aid Grants. If funds were used to discharge account balances as lost revenue using institutional funds without affirmative written consent, do not report here, report in 9b as unpaid student accounts receivable or other student account debts. Amount disbursed to Undergraduate full-time Pell grant recipients 50.00 Amount disbursed to Undergraduate full-time Non-Pell grant recipients 50.00 Amount disbursed to Undergraduate part-time Pell grant recipients 50.00 Amount disbursed to Undergraduate part-time Pell grant recipients 50.00	\$0.00
Amount disbursed to Undergraduate ₆ full-time ₈ Non-Pell grant recipients ₁₀ 5 0.00 Amount disbursed to Undergraduate ₆ part-time Pell grant recipients 5 0.00 Amount disbursed to Undergraduate ₆ part-time Non-Pell grant recipients 5 0.00	What was the amount of Emergency Financial Aid Grants applied to satisfy student's outstanding account balances upon receiving affirmative written consent from students to do so? If funds were not used for this purpose, report \$0. Include only amounts that benefited students who directly received Emergency Financial Aid Grants. If funds were used to discharge account balances as lost revenue using institutional funds without affirmative written consent, do not report here, report in 9b as unpaid student
Amount disbursed to Undergraduate part-time Pell grant recipients 5 0.00 Amount disbursed to Undergraduate part-time Non-Pell grant recipients 5 0.00	Amount disbursed to Undergraduate ₆ full-time ₈ Pell grant recipients ₉ \$0.00
\$ 0.00 Amount disbursed to Undergraduate 6 part-time Non-Pell grant recipients \$ 0.00	Amount disbursed to Undergraduate ₆ full-time ₈ Non-Pell grant recipients ₁₀ \$0.00
\$ 0.00	Amount disbursed to Undergraduate ₆ part-time Pell grant recipients \$0.00
Amount disbursed to Graduate full-time recipients	Amount disbursed to Undergraduate ₆ part-time Non-Pell grant recipients \$0.00
	Amount disbursed to Graduate full-time recipients
\$ 0.00	\$ 0.00

Amount disbursed to Graduate part-time recipients

\$0.00

Amount disbursed to Other 7 recipients

\$0.00

Total amount disbursed to Students

\$0.00

10 Includes non FAFCA flore

Emergency Grants - (a)(2), (a)(3), and (a)(4) Funds

Your institution did not receive an award from these programs.

Emergency Grants - Min/Max, Calculated Totals, and Averages

- What percentage of students received emergency grants and how much did students receive in emergency grants by fund type and student type?

 Note: Institutions must provide complete answers to each question.
- a) Complete the following table:
 When IPEDS definitions apply (categories labeled with "(IPEDS categories)" in the form), use the same category for each student that is used to report to IPEDS. For the second and third annual HEERF reports (reporting on calendar years 2021 and 2022 in early 2022 and early 2023 respectively), if a student is not reported to IPEDS, for example because they are not enrolled for credit in courses that could lead to an award, then report that student under "Students not categorized in IPEDS." In the third, fourth, and fifth annual HEERF reports "Students not categorized in IPEDS" will no longer be an option in

IPEDS enrollment counts) and categorize them using the IPEDS classification methodology

12 of 44 3/16/2023, 6:19 AM

the form and institutions will need to track all of their students (regardless of if they would be included in

⁶For students in both undergraduate and graduate categories, classify as a graduate student.

⁷Students that are not considered undergraduate or graduate students, for example, non-credit students.

⁸For students who had multiple enrollment intensities, classify as full-time.

⁹Designate the student as a Pell grant recipient if the student was a Pell grant recipient at any time within the applicable reporting period.

Emergency Financial Aid Grants Awarded to Students: Report only disbursements related to Emergency Financial Aid Grants including using those grants to satisfy outstanding accounts. Any disbursements unrelated to Emergency Financial Aid Grants should not be included in the reported expenditures

Minimum and maximum award

Minimum (non-zero amount) combined (combined across HEERF funds)

amount awarded to any one student who received any HEERF funds.

Amount disbursed to Undergraduate₆ full-time₈ Pell grant recipients₉ \$250.00

Amount disbursed to Undergraduate₆ full-time₈ Non-Pell grant recipients₁₀ \$12.00

Amount disbursed to Undergraduate₆ part-time Pell grant recipients \$250.00

Amount disbursed to Undergraduate₆ part-time Non-Pell grant recipients \$250.00

Amount disbursed to Graduate full-time recipients

\$250.00

Amount disbursed to Graduate part-time recipients

\$250.00

Amount disbursed to Other7 recipients

\$250.00

Overall Minimum

\$12.00

Minimum and maximum award

Maximum combined (combined across HEERF funds) amount awarded to any one student who received any HEERF funds.

Amount disbursed to Undergraduate₆ full-time₈ Pell grant recipients₉

\$2,675.00

Amount disbursed to Undergraduate₆ full-time₈ Non-Pell grant recipients₁₀

\$2,675.00

Amount disbursed to Undergraduate 6 part-time Pell grant recipients

\$2,675.00

Amount disbursed to Undergraduate 6 part-time Non-Pell grant recipients

\$2,675.00

Amount disbursed to Graduate full-time recipients

\$2,675.00

Amount disbursed to Graduate part-time recipients

\$2,075.00

Amount disbursed to Other 7 recipients

\$1,350.00

Overall Maximum

\$2,675.00

HEERF Amount of Grants Disbursed

What was the amount of grants disbursed to students through all HEERF funds?

Amount disbursed to Undergraduate 6 full-time 8 Pell grant recipients 9

\$6,292,200.00

Amount disbursed to Undergraduate₆ full-time₈ Non-Pell grant recipients₁₀ \$2,917,887.00

Amount disbursed to Undergraduate₆ part-time Pell grant recipients \$704,125.00

Amount disbursed to Undergraduate₆ part-time Non-Pell grant recipients \$418,475.00

Amount disbursed to Graduate full-time recipients

\$1,138,950.00

Amount disbursed to Graduate part-time recipients

\$508,075.00

Amount disbursed to Other 7 recipients

\$89,375.00

Total amount disbursed to Students

\$12,069,087.00

Average HEERF Amount Awarded Among students who received HEERF emergency financial aid grants, what was the average award amount per student?

Amount disbursed to Undergraduate₆ full-time₈ Pell grant recipients₉ \$1,310.06

Amount disbursed to Undergraduate₆ full-time₈ Non-Pell grant recipients₁₀ \$930.45

Amount disbursed to Undergraduate₆ part-time Pell grant recipients

\$1,306,35 Amount disbursed to Undergraduate 6 part-time Non-Pell grant recipients \$1,005.95 Amount disbursed to Graduate full-time recipients \$1,121.01 Amount disbursed to Graduate part-time recipients \$1.056.29 Amount disbursed to Other 7 recipients \$353.26 Total amount disbursed to Students \$1,133.89 ⁶For students in both undergraduate and graduate categories, classify as a graduate student. ⁷Students that are not considered undergraduate or graduate students, for example, noncredit students. ⁸For students who had multiple enrollment intensities, classify as full-time.

Emergency Grants - Title IV

- What percentage of students received emergency grants and how much did students receive in emergency grants by fund type and student type?

 Note: Institutions must provide complete answers to each question.
 - Among the students enrolled in your institution, how many were NOT Title IV eligible throughout their enrollment during the reporting period? Enrolled Students Not Eligible 13,128

Based on the Department's Final Regulations issued on May 14, 2021 (86 FR 26608, available at https://www.federalregister.gov/d/2021-10190), students are not required to be eligible for Title IV student financial aid in order to receive HEERF emergency financial aid grants. Title IV eligibility for this question is based on the number of students for whom the institution has received an Institutional Student Information Record (ISIR) plus the number of students who completed any alternative form developed by the institution. In reporting these data, students should be classified as Title IV eligible if

they were determined to be Title IV eligible at any point during the reporting period.

The percentage of students enrolled in your institution who were NOT Title IV eligible throughout their enrollment during the reporting period is

Percentage of Enrolled Students Not Eligible 41.44%

c) Among students who received emergency financial aid grants, how many were NOT Title IV eligible throughout their enrollment during the reporting period?

Students Not Eligible Who Received Grants 1,224

The percentage of students who received emergency financial aid grants who were not Title IV eligible throughout their enrollment during the reporting period is

Percentage of Students Not Eligible Who Received Grants 11.50%

Emergency Grants - Race/Ethnicity

- 8) What percentage of students received emergency grants and how much did students receive in emergency grants by fund type and student type? Note: Institutions must provide complete answers to each question.
- d) What number of students were enrolled, what number received emergency grants, and how much grant aid did the students receive by IPEDS race/ethnicity categories?

American Indian or Alaska Native

Enrolled student count (unduplicated)

103

Number of students who received at least one Emergency Financial Aid Grant (unduplicated)

36

What was the total amount of Emergency Financial Aid Grants disbursed to students through all HEERF funds? \$44,225.00 Average HEERF Amount Awarded \$1,228.47 Asian Enrolled student count (unduplicated) 1,660 Number of students who received at least one Emergency Financial Aid Grant (unduplicated) 868 What was the total amount of Emergency Financial Aid Grants disbursed to students through all HEERF funds? \$1,071,975.00 Average HEERF Amount Awarded \$1,234.99 Black or African American Enrolled student count (unduplicated) 1,938 Number of students who received at least one Emergency Financial Aid Grant (unduplicated)

18 of 44 3/16/2023, 6:19 AM

984

What was the total amount of Emergency Financial Aid Grants disbursed to students through all HEERF funds?

\$ 1,225,200.00

Average HEERF Amount Awarded

\$1,245.12

Hispanic/Latino

Enrolled student count (unduplicated)

3,568

Number of students who received at least one Emergency Financial Aid Grant (unduplicated)

1,654

What was the total amount of Emergency Financial Aid Grants disbursed to students through all HEERF funds?

\$2,016,887.00

Average HEERF Amount Awarded

\$1,219.40

Native Hawaiian or Other Pacific Islander

Enrolled student count (unduplicated)

26

Number of students who received at least one Emergency Financial Aid Grant (unduplicated)

11

What was the total amount of Emergency Financial Aid Grants disbursed to students through all HEERF funds? \$ 12,675.00 Average HEERF Amount Awarded \$1,152.27 White Enrolled student count (unduplicated) 18,250 Number of students who received at least one Emergency Financial Aid Grant (unduplicated) 5,928 What was the total amount of Emergency Financial Aid Grants disbursed to students through all HEERF funds? \$6,646,625.00 Average HEERF Amount Awarded \$1,121.23 Two or more races Enrolled student count (unduplicated) 1,134

20 of 44 3/16/2023, 6:19 AM

Number of students who received at least one Emergency Financial Aid Grant

(unduplicated)

503

What was the total amount of Emergency Financial Aid Grants disbursed to students through all HEERF funds?

\$601,975.00

Average HEERF Amount Awarded

\$1,196.77

Race/ethnicity unknown

Enrolled student count (unduplicated)

359

Number of students who received at least one Emergency Financial Aid Grant (unduplicated)

71

What was the total amount of Emergency Financial Aid Grants disbursed to students through all HEERF funds?

\$77,900.00

Average HEERF Amount Awarded

\$1,097.18

Nonresident alien

Enrolled student count (unduplicated)

1,502

Number of students who received at least one Emergency Financial Aid Grant (unduplicated)

336

What was the total amount of Emergency Financial Aid Grants disbursed to students through all HEERF funds?

\$ 282,250.00

Average HEERF Amount Awarded

\$840.03

Students not categorized in IPEDS

Enrolled student count (unduplicated)

3,136

Number of students who received at least one Emergency Financial Aid Grant (unduplicated)

253

What was the total amount of Emergency Financial Aid Grants disbursed to students through all HEERF funds?

\$89,375.00

Emergency Grants - Gender and Age

- What percentage of students received emergency grants and how much did students receive in emergency grants by fund type and student type?

 Note: Institutions must provide complete answers to each question.
- What number of students were enrolled, what number received emergency grants, and how much grant aid did the students receive by IPEDS gender categories?

Men

Enrolled student count (unduplicated)

12,515

Number of students who received at least one Emergency Financial Aid Grant (unduplicated) 4,211 What was the total amount of grants disbursed to students through all HEERF funds? \$4,809,937.00 Average HEERF Amount Awarded \$1,142.23 Women Enrolled student count (unduplicated) 16,025 Number of students who received at least one Emergency Financial Aid Grant (unduplicated) 6,180 What was the total amount of grants disbursed to students through all HEERF funds? \$7,169,775.00 Average HEERF Amount Awarded \$1,160.16 Students not categorized in IPEDS Enrolled student count (unduplicated)

23 of 44 3/16/2023, 6:19 AM

3,136

Number of students who received at least one Emergency Financial Aid Grant (unduplicated)

253

What was the total amount of grants disbursed to students through all HEERF funds?

\$89,375.00

Average HEERF Amount Awarded

\$353.26

f) What number of students were enrolled, what number received emergency grants and how much grant aid did the students receive by IPEDS age categories?

Institutions should follow IPEDS Fall enrollment guidelines (https://nces.ed.gov/ipeds/use-the-data/survey-components/8/fall-enrollment) for when to capture a student's age. For example, institutions operating on a traditional academic year calendar (semester, trimester, quarter, or 4-1-4) report Fall enrollment as of the institution's official fall reporting date or October 15. Institutions operating on a calendar that differs by program or that enrolls students on a continuous basis (referred to as program reporters) report Fall enrollment as students enrolled any time during the period August 1 and October 31.

Ages 25 and older

Enrolled student count (unduplicated)

9,340

Number of students who received at least one Emergency Financial Aid Grant (unduplicated)

3,102

What was the total amount of grants disbursed to students through all HEERF funds?

\$3,699,762.00

Average HEERF Amount Awarded

\$1,192.70

Ages 24 and younger

Enrolled student count (unduplicated)

19,200

Number of students who received at least one Emergency Financial Aid Grant (unduplicated)

7,289

What was the total amount of grants disbursed to students through all HEERF funds?

\$8,279,950.00

Average HEERF Amount Awarded

\$1,135.95

Age not available in administrative records (e.g., IPEDS, FAFSA, etc.)

Enrolled student count (unduplicated)

3,136

Number of students who received at least one Emergency Financial Aid Grant (unduplicated)

253

What was the total amount of grants disbursed to students through all HEERF funds?

\$89,375.00

Average HEERF Amount Awarded

\$353.26

Institutional Expenditures

- Institutional expenditures
- a) Provide the total amount of HEERF funds expended during the reporting period on each of the following categories:

Providing additional Emergency Financial Aid Grants to students.

Amount in (a)(1) institutional ... \$0.00

Amount in (a)(2) dollars, if ap... \$0.00

Amount in (a)(3) dollars, if ap... \$0.00

Explanatory Notes

Using Emergency Financial Aid Grants to cover student outstanding account balances for costs such as debt forgiveness, room, board, tuition, or fees.

Amount in (a)(1) institutional ... \$0.00

Amount in (a)(2) dollars, if ap... \$0.00

Amount in (a)(3) dollars, if ap... \$0.00

Explanatory Notes

Indirect cost recovery/facilities and administrative costs charged on the grants.

Amount in (a)(1) institutional ... \$ 0.00

Amount in (a)(2) dollars, if ap... \$ 0.00

Amount in (a)(3) dollars, if ap... \$ 0.00

Explanatory Notes

Covering the cost of providing additional technology hardware to students, such as laptops or tablets, or covering the added cost of technology fees.

Amount in (a)(1) institutional... Amount in (a)(2) dollars, if ap... Amount in (a)(3) dollars, if ap... \$0.00 \$0.00 \$0.00 **Explanatory Notes** Providing or subsidizing the costs of high-speed internet to students or faculty to transition to an online environment. Amount in (a)(2) dollars, if ap... Amount in (a)(1) institutional ... Amount in (a)(3) dollars, if ap... \$0.00 \$0.00 \$0.00 **Explanatory Notes** Subsidizing off-campus housing costs due to dormitory closures or decisions to limit housing to one student per room; subsidizing housing costs to reduce housing density; paying for hotels or other off-campus housing for students who need to be isolated; paying travel expenses for students who need to leave campus early due to coronavirus infections or campus interruptions. Amount in (a)(2) dollars, if ap... Amount in (a)(3) dollars, if ap... Amount in (a)(1) institutional... \$0.00 \$0.00 \$0.00 **Explanatory Notes** Subsidizing food service to reduce density in eating facilities, to provide pre-packaged meals, or to add hours to food service operations to accommodate social distancing. Amount in (a)(1) institutional ... Amount in (a)(2) dollars, if ap... Amount in (a)(3) dollars, if ap... \$0.00 \$0.00 \$0.00 **Explanatory Notes** Costs related to operating additional class sections to enable social distancing, such as those for hiring more instructors and increasing

27 of 44 3/16/2023, 6:19 AM

campus hours of operations.

Amount in (a)(1) institutional... \$ 0.00 Amount in (a)(2) dollars, if ap... \$ 0.00 Amount in (a)(3) dollars, if ap... \$ 0.00

Explanatory Notes

Construction, Renovation, and Real Property Projects.

The Consolidated Appropriations Act, 2022 (P.L. 117-103), signed into law by President Biden on March 15, 2022, expanded the allowable uses of funds for IHEs that received funds under the HEERF (a)(2) programs (ALN 84.425J; T84.425K; 84.425L; 84.425M). Specifically, IHEs that received HEERF (a)(2) grant funds now may expend them on the acquisition of real property, renovations, or construction related to preventing, preparing for, and responding to the coronavirus. Before commencing any renovations, construction, or real property projects supported by HEERF (a)(2) grant funds, grantees must receive approval for the project from the Department.

Include in explanatory notes, title(s) of construction, renovation, and real property projects.

Amount in (a)(2) dollars, if applicable \$0.00

Purchasing, leasing, or renting additional instructional equipment and supplies (such as laboratory equipment or computers) to reduce the number of students sharing equipment or supplies during a single class period and to provide time for disinfection between uses.

Amount in (a)(1) institutional ... \$ 0.00

Amount in (a)(2) dollars, if ap...

Amount in (a)(3) dollars, if ap...

\$ 0.00 \$ 0.00

Explanatory Notes

Purchasing faculty and staff training in online instruction; or paying additional funds to staff who are providing training in addition to their regular job responsibilities.

Amount in (a)(1) institutional ... \$ 0.00

Amount in (a)(2) dollars, if ap... \$ 0.00

Amount in (a)(3) dollars, if ap... \$ 0.00

Explanatory Notes

Purchasing, leasing, or renting additional equipment or software to

enable distance learning, or upgrading campus wi-fi access or extending open networks to parking lots or public spaces, etc. Amount in (a)(1) institutional... Amount in (a)(2) dollars, if ap... Amount in (a)(3) dollars, if ap...

\$0.00 \$0.00 \$0.00

Explanatory Notes

Implementing evidence-based practices to monitor and suppress coronavirus in accordance with public health guidelines. Include campus safety and operations activities here. To the extent that campus safety and

operations were not evidence-based, describe those activities in the explanatory notes field. Amount in (a)(1) institutional ...

\$0.00

Amount in (a)(2) dollars, if ap... \$0.00

Amount in (a)(3) dollars, if ap...

\$0.00

Explanatory Notes

Conducting direct outreach to financial aid applicants about the opportunity to receive a financial aid adjustment due to the recent unemployment of a family member or independent student, or other circumstances, described in section 479A of the Higher Education Act of 1965.

Amount in (a)(1) institutional... \$0.00

Amount in (a)(2) dollars, if ap... \$0.00

Amount in (a)(3) dollars, if ap...

\$0.00

Explanatory Notes

Replacing lost revenue from all sources.

Please see the Department's HEERF Lost Revenue FAQs (March 19, 2021) for more information regarding what may be appropriately included in an estimate of lost revenue.

Amount in (a)(1) institutional... \$0.00

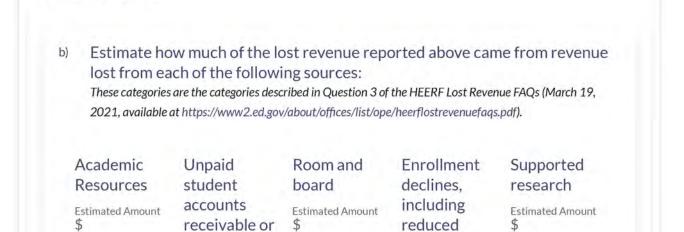
Amount in (a)(2) dollars, if ap...

Amount in (a)(3) dollars, if ap...

\$0.00 \$0.00

Explanatory Notes

Other Uses of (a)(1) In	stitutional Portion fun	ds.
Amount in (a)(1) institutional \$ 0.00		
Explanatory Notes		
Other uses of (a)(2) or	(a)(3) funds, if applicab	ole.
	Amount in (a)(2) dollars, if ap \$ 0.00	Amount in (a)(3) dollars, if ap \$ 0.00
Explanatory Notes		
Annual Institutional E	xpenditures for each P	rogram
Amount in (a)(1) institutional \$0.00	Amount in (a)(2) dollars, if ap \$0.00	Amount in (a)(3) dollars, if ap \$0.00
Total of Institutional A	nnual Expenditures	



Lost Revenue

other

student

account

30 of 44 3/16/2023, 6:19 AM

tuition, fees,

institutional

and

debts (including tuition, fees, and institutional charges) Estimated Amount charges

Estimated Amount

Summer terms and camps

Estimated Amount

Auxiliary services sources

Estimated Amount

Cancelled ancillary events

Estimated Amount

Disruption of food service

Estimated Amount \$

Dormitory services

Estimated Amount

Childcare services

Estimated Amount

Use of facilities or venues, including external events

such as weddings, receptions, or conferences (other than

facilities associated with sectarian instruction or religious

worship) Estimated Amount Bookstore revenue

Estimated Amount

Parking revenue

Estimated Amount

Lease revenue

Estimated Amount

Royalties

Estimated Amount

Other operating revenue

Estimated Amount \$

Total (a)(1) lost revenue funds

Total (a)(2) lost revenue funds

Total (a)(3) lost revenue funds

TOTAL LOST **REVENUE**



Enrollment - Academic

Provide the unduplicated count of students who were enrolled at least once as a degree/certificate seeking student within the reporting period and their enrollment status at the end reporting period. The three statuses (completed, withdrawn, and still enrolled) need to add up to the total number of students enrolled.

Enrollment status for all degree/certificate-seeking stu...

 Complete the following table for the applicable reporting period

Academic level

UNDERGRADUATE STUDENTS

For students in both undergraduate and graduate categories, classify as a graduate student

Number of degree/certificate seeking students

Degree/Cert Seeking Students 22.898

Number of degree/cert. seeking students who completed a program at your institution

Students Completed 2,990

Number of degree/cert. seeking students who did not complete but were still enrolled at your institution

Students Did Not Complete 18,884

Number of degree/cert. seeking students who did not complete and

withdrew from your institution

Students Withdrew 1.024

Academic level

GRADUATE STUDENTS

For students in both undergraduate and graduate categories, classify as a graduate student

Number of degree/certificate seeking students

Degree/Cert Seeking Students 5,642

Number of degree/cert. seeking students who completed a program at your institution

Students Completed 1,529

Number of degree/cert. seeking students who did not complete but were still enrolled at your institution

Students Did Not Complete 3,949

Number of degree/cert. seeking students who did not complete and withdrew from your institution

Students Withdrew 164

Pell grant status (undergraduates only)

PELL GRANT RECIPIENTS

Designate the student as a Pell grant recipient if the student was a Pell grant recipient at any time within the applicable reporting period

Number of degree/certificate seeking students

Degree/Cert Seeking Students 7,796

Number of degree/cert. seeking students who completed a program at your institution

Students Completed 879

Number of degree/cert. seeking students who did not complete but were still enrolled at your institution

Students Did Not Complete 6,557

Number of degree/cert. seeking students who did not complete and withdrew from your institution

Students Withdrew 360

Pell grant status (undergraduates only)

NON-PELL GRANT RECIPIENTS

Designate the student as a Pell grant recipient if the student was a Pell grant recipient at any time within the applicable reporting period

Number of degree/certificate seeking students

Degree/Cert Seeking Students 15,102

Number of degree/cert. seeking students who completed a program at your institution

Students Completed 2,111

Number of degree/cert. seeking students who did not complete but were still enrolled at your institution

Students Did Not Complete 12,327

Number of degree/cert. seeking students who did not complete and withdrew from your institution

Students Withdrew 664

Enrollment intensity

PART-TIME

For students who had multiple enrollment intensities, classify as full-time

Number of degree/certificate seeking students

Degree/Cert Seeking Students 5.855

Number of degree/certificate seeking students who completed a program at your institution

Students Completed 1,292

Number of degree/certificate seeking students who did not complete but were still enrolled at your institution (i.e., last enrollment record at the end of the reporting period is not a withdraw record)

Students Did Not Complete 3.875

Number of degree/certificate seeking students who did not complete and withdrew from your institution (i.e., no completion record and the last enrollment record at the end of the reporting period is a withdraw record)

Students Withdrew 688

Enrollment intensity FULL-TIME

For students who had multiple enrollment intensities, classify as full-time

Number of degree/certificate seeking students

Degree/Cert Seeking Students 22,685

Number of degree/certificate seeking students who completed a program at your institution

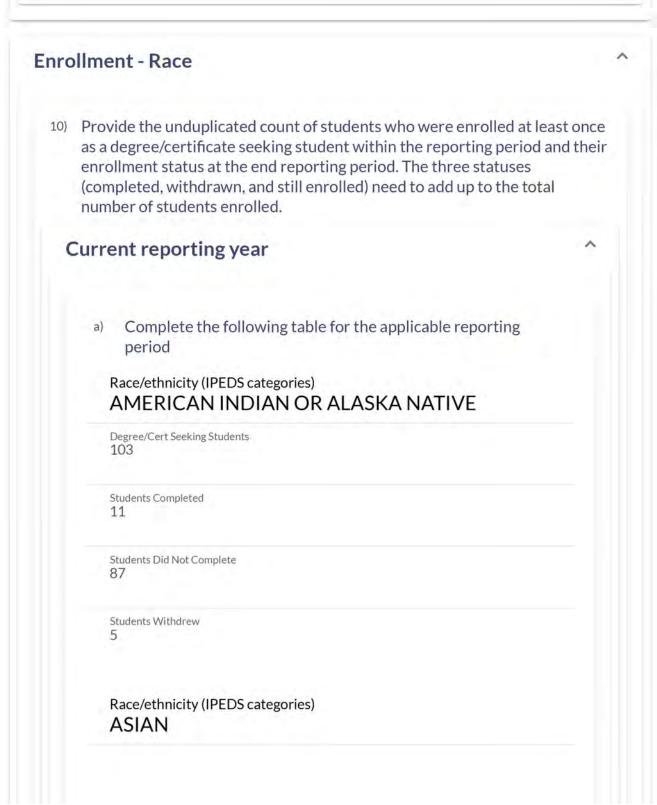
Students Completed 3,213

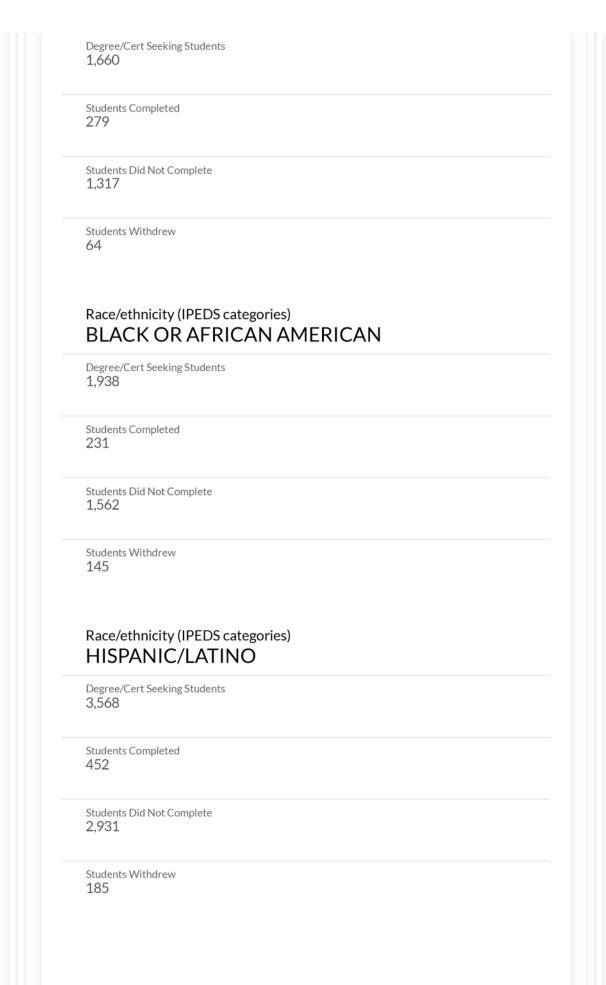
Number of degree/certificate seeking students who did not complete but were still enrolled at your institution (i.e., last enrollment record at the end of the reporting period is not a withdraw record)

Students Did Not Complete 18,958

Number of degree/certificate seeking students who did not complete and withdrew from your institution (i.e., no completion record and the last enrollment record at the end of the reporting



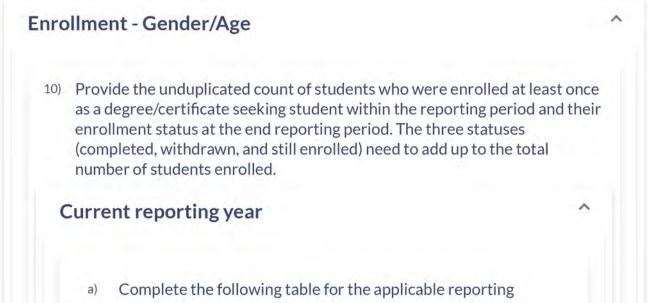




Degree/Cert See 26	king Students		
Students Comple	ted		
Students Did No.	: Complete		
Students Withdr 2	ew		
Race/ethnici WHITE	ty (IPEDS categ	gories)	
Degree/Cert See 18,250	king Students		
Students Comple 3,129	ted		
Students Did No 14,441	: Complete		
Students Withdr 680	ew		
	ty (IPEDS cates		
Degree/Cert See 1,134	king Students		
Students Comple 157	ted		
Students Did No 914	: Complete		

38 of 44





period

Gender (IPEDS categories)

WOMEN

Number of degree/certificate seeking students

Degree/Cert Seeking Students 16,025

Number of degree/certificate seeking students who completed a program at your institution

Students Completed 2,552

Number of degree/certificate seeking students who did not complete but were still enrolled at your institution (i.e., last enrollment record at the end of the reporting period is not a withdraw record)

Students Did Not Complete 12.797

Number of degree/certificate seeking students who did not complete and withdrew from your institution (i.e., no completion record and the last enrollment record at the end of the reporting period is a withdraw record)

Students Withdrew 676

Gender (IPEDS categories)

MEN

Number of degree/certificate seeking students

Degree/Cert Seeking Students 12,515

Number of degree/certificate seeking students who completed a program at your institution

Students Completed 1,967

Number of degree/certificate seeking students who did not complete but were still enrolled at your institution (i.e., last enrollment record at the end of the reporting period is not a

withdraw record)

Students Did Not Complete 10.036

Number of degree/certificate seeking students who did not complete and withdrew from your institution (i.e., no completion record and the last enrollment record at the end of the reporting period is a withdraw record)

Students Withdrew 512

Age (IPEDS categories) AGES 25 AND OLDER

Number of degree/certificate seeking students

Degree/Cert Seeking Students 9.340

Number of degree/certificate seeking students who completed a program at your institution

Students Completed 2,078

Number of degree/certificate seeking students who did not complete but were still enrolled at your institution (i.e., last enrollment record at the end of the reporting period is not a withdraw record)

Students Did Not Complete 6.659

Number of degree/certificate seeking students who did not complete and withdrew from your institution (i.e., no completion record and the last enrollment record at the end of the reporting period is a withdraw record)

Students Withdrew 603

Age (IPEDS categories)

AGES 24 AND YOUNGER

Number of degree/certificate seeking students

Degree/Cert Seeking Students 19,200

Number of degree/certificate seeking students who completed a program at your institution

Students Completed 2,441

Number of degree/certificate seeking students who did not complete but were still enrolled at your institution (i.e., last enrollment record at the end of the reporting period is not a withdraw record)

Students Did Not Complete 16,174

Number of degree/certificate seeking students who did not complete and withdrew from your institution (i.e., no completion record and the last enrollment record at the end of the reporting period is a withdraw record)

Students Withdrew 585

Age (IPEDS categories)

AGE NOT AVAILABLE IN ADMINISTRATIVE RECORDS (E.G., IPEDS, FAFSA, ETC.)

Number of degree/certificate seeking students

Degree/Cert Seeking Students

Number of degree/certificate seeking students who completed a program at your institution

Students Completed

Number of degree/certificate seeking students who did not complete but were still enrolled at your institution (i.e., last enrollment record at the end of the reporting period is not a withdraw record)

Students Did Not Complete 0

Number of degree/certificate seeking students who did not complete and withdrew from your institution (i.e., no completion

record and the last enrollment record at the end of the reporting period is a withdraw record)

Students Withdrew
0

FTE Positions

11) Provide the number of full-time equivalent (FTE) positions as of the listed reporting dates by IPEDS categories. (The number of FTE positions includes all staff regardless of whether the position is funded by Federal, State, local, or other funds—including instructional and non-instructional staff and contractors—and equals the sum of the number of full-time positions plus the full-time equivalent of the number of part-time positions).

Instructional Staff

An occupational category that is comprised of staff who are either: 1) Primarily Instruction or 2) Instruction combined with research and/or public service. The intent of the Instructional Staff category is to include all individuals whose primary occupation includes instruction at the institution.

Full-time equivalent (FTE) positions as of November 1, 2022

1,285

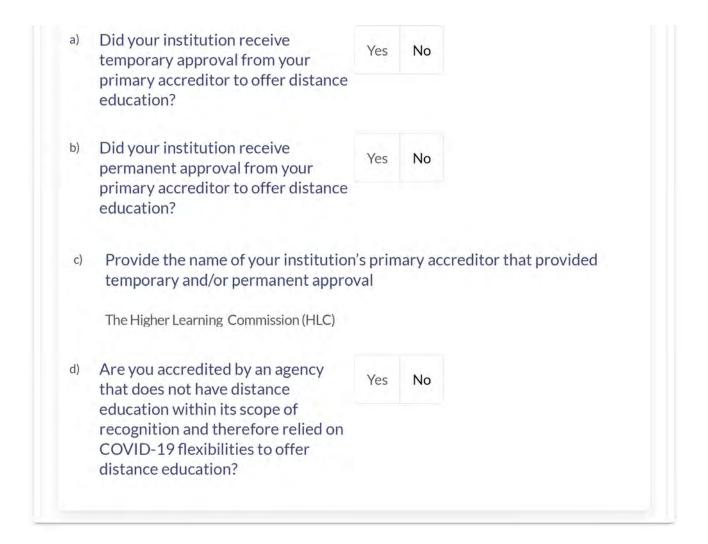
Non-Instructional Staff

Full-time equivalent (FTE) positions as of November 1, 2022

1,864

Accreditor Approval

12) Did your institution receive approval from your primary accreditor to offer distance education after the start of the national emergency?



Website Policies | API Documentation | Glossary | About the Data | Grantee Help | Data Download ED.gov